

When you purchase licenses of YouControl services, you help maintain access to information for all society.

YouControl is currently one of the few reliable sources of information that contains data from official registers both as at the beginning of the war, contains previously deleted data and has new ones from all available reliable sources. We do our best to support the functionality of our services, ensure data protection and further work with it.

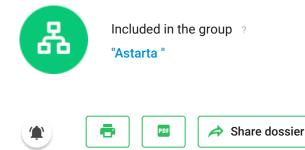
**Support Ukrainian business** - renew your YouControl license for next year. You are also investing in building our partnerships with you.

Go to payment

#### ТОВ "ЕКО ЕНЕРДЖІ УКРАЇНА"

# TOVARYSTVO Z OBMEZHENOIU VIDPOVIDALNISTIU "EKO ENERDZHI UKRAYINA"

не перебуває в процесі припинення



📄 Мої нотатки		🛅 Lists 0	
---------------	--	-----------	--

# Foreign economic activities\*

**Important.** These data can be obtained automatically directly to your accounting system. Find out more

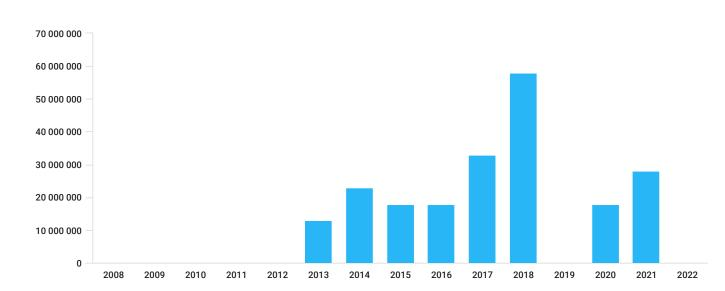
### Operations with separate jurisdictions

 $\checkmark$ 

Country	Year of operations	Is on the list of the so-called offshore zones	Is on the list of countries under sanctions	
<ul> <li>Cyprus</li> </ul>	2016, 2017, 2018, 2020	Included	Not included	~

# Exports

**EXPORT REVENUES** 



## Geography, export

 $\sim$ 

EXPORT REVENUES IN 2021 Y.

20212020201820172016

	No	T DETERMINED: more 95%	
Country	EXPORT REVENUES	Contractors (quantity)	Operations (quantity)
NOT DETERMINED	25 000 000 - 30 000 000	up to 3	3 - 5
TOP-10 contractors,	export		~
EXPORT REVENUES BY COM	IPANIES IN 2021 Y.	2021 <b>2</b>	020201820172016
	Company 2: 15 - 20%		

Company 1: 80 - 85%

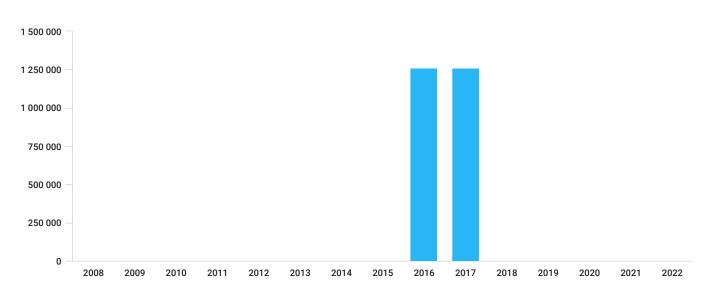
EXPORT REVENUES	Operations (quantity)
20 000 000 - 25 000 000	up to 3
5 000 000 - 5 500 000	up to 3
	~
2021	2020201820172016
	20 000 000 - 25 000 000 5 000 000 - 5 500 000

1005: more 95%

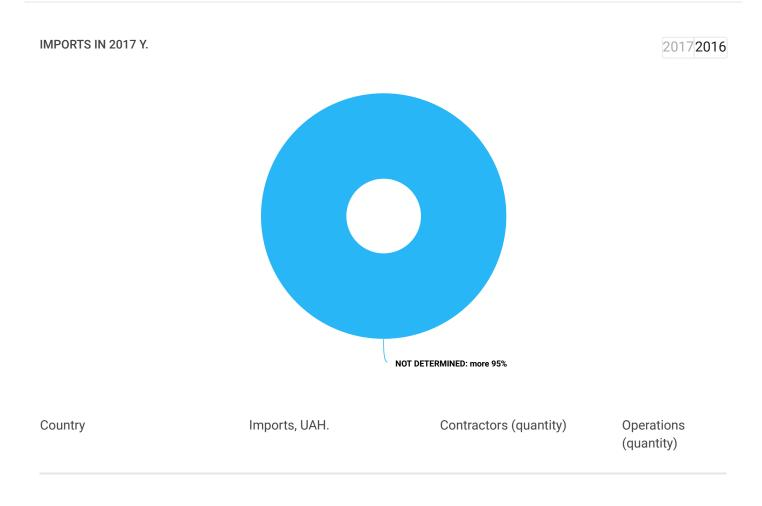
Ukrainian<br/>classification of<br/>commodities<br/>involved in FEADescriptionEXPORT REVENUES, UAH.1005Maize (corn)25 000 000 - 30 000 000

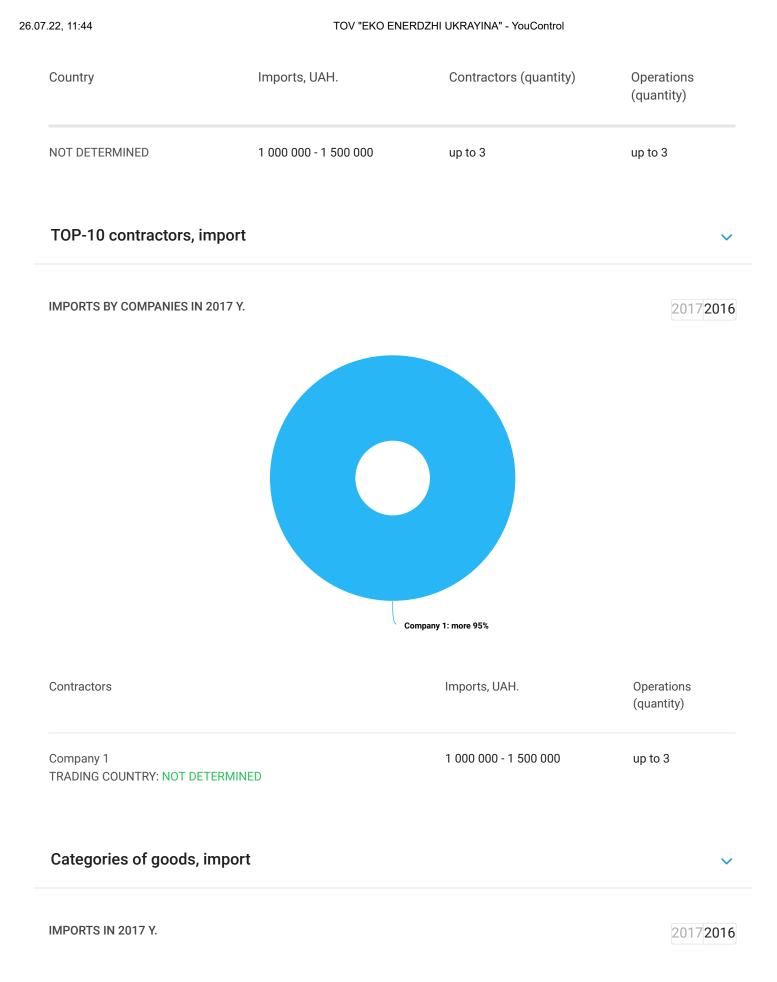
# Imports

#### IMPORTS

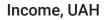


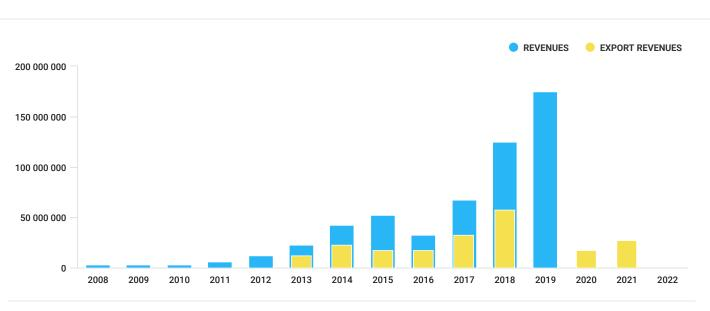
### Geography, import











This analytical indicator shows the share of funds earned as a result of carrying out foreign economic activity in the revenues.

This diagram shows the level of contractor's dependence on the economic situation in the country and risks associated with the termination of export and import operations.

### \* Note for users!

Analytical information of the "Foreign economic activity" section of the YOUCONTROL System is only advisory. The formation of this data, the streamlining and arrangement of its components, as well as the construction of functional links between it and/or databases (compilations) created on its basis, and/or other data is the result of the work of the special software.

Analytical information of the "Foreign economic activity" section does not replace the existing official information, does not establish any facts or circumstances of legal significance, and cannot be used as expert, auditing, and other official conclusions.

The use of this data by any persons for making managerial, legal, financial, organizational, and any other decisions, actions (or inaction) is carried out by them solely at its discretion, and YOUCONTROL LLC is not responsible for their consequences.